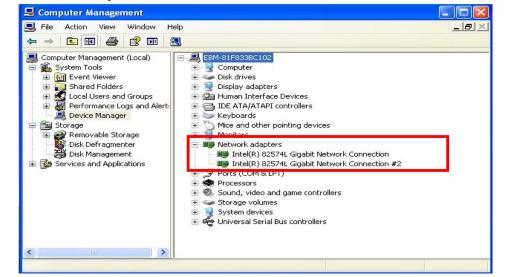


FAQ / Application Note

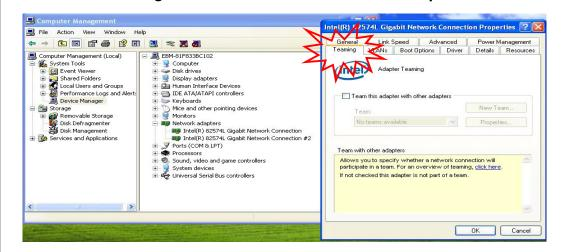
Subject : How setting Teaming function in dual Intel® 82574L LAN FAQ Document No: S12020 Date: 2012/10/08 Model Name. ECM-PNV,EBM-PNV,ACP-945GDS, Rev. A1 EBM-CDV Category: General H/W S/W Others, Driver

Purpose: How setting teaming function in OS.

Into the OS, please install Intel 82574L driver for Windows XP.



In "Intel 82574L Gigabit Network connection" select "Properties"→ "Teaming"

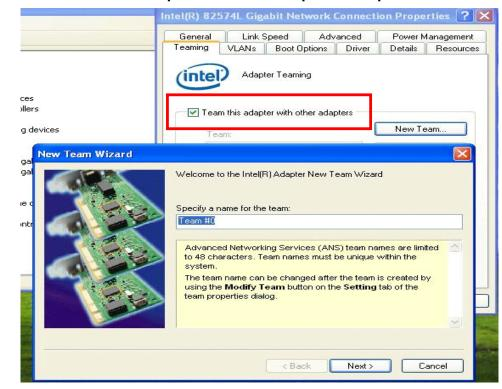


Avalue Technology Inc.





3. Mark "Team this adapter with other adapters" to open New Team Wizard.



4. Specify a name for the team, Example: Team #0



Avalue Technology Inc.

www.avalue.com.tw sales@avalue.com.tw Tel:+886-2-82262345 Fax:+886-2-82262777 Avalue Europe sales.europe@avalue.com.tw Tel: +45-7025-0310 Fax: +45-4975-5026 Avalue USA sales@avalue-usa.com Tel: +1-732-578-0200 Fax: +1-732-578-0250

www.avalue.co

7F, 228, Lian-Cheng Road, Chung Ho City, Taipei, Taiwan R.O.C.

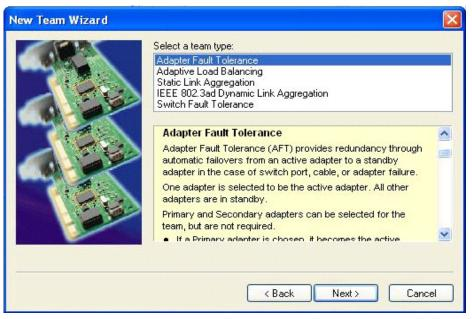
BCM Advanced Research BCMSales@bcmcom.com Tel: +1-949-470-1888 Fax: +1-949-470-0971 Avalue China sales.china@avalue.com.cn Tel: +86-21-5426-3399 Fax: +86-21-6495-0370



5. Select dual Intel 82574L LAN



6. Select the team type



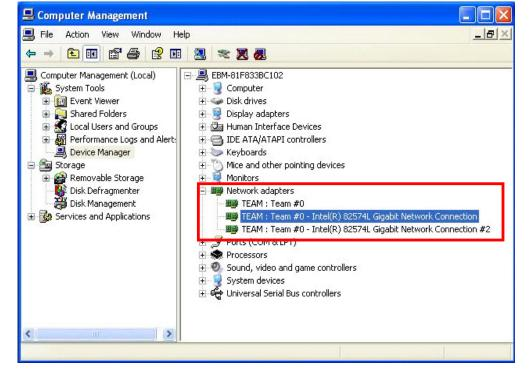




7. Finished new team Wizard setting

The wizard has the settings needed to create the team. You can view and modify the settings for these adapters from the team properties dialog.

8. You will found new team name in Device Manager.



Avalue Technology Inc.



Avalue Europe sales.europe@avalue.com.tw Tel: +45-7025-0310 Fax: +45-4975-5026 Avalue USA sales@avalue-usa.com Tel: +1-732-578-0200 Fax: +1-732-578-0250

www.avalue.co

BCM Advanced Research BCMSales@bcmcom.com Tel: +1-949-470-1888 Fax: +1-949-470-0971

7F, 228, Lian-Cheng Road, Chung Ho City, Taipei, Taiwan R.O.C. Advanced Research Avalue China

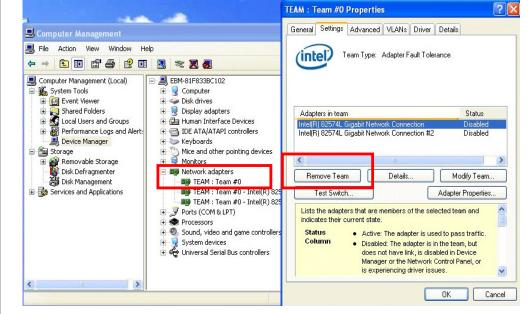
Avalue China sales.china@avalue.com.cn Tel: +86-21-5426-3399 Fax: +86-21-6495-0370



9. Into "Network Connection" review LAN speed is 2.0Gbps. It mean that the teaming setting success.

Network Connections				
File Edit View Favorites To	ools Advanced Help			
🔇 Back 🝷 🕥 - 🏂 🏑	🗋 Search 🛛 🍋 Folders 🗌 📰 🗸		7	
Address 🔕 Network Connections	Local Area Connection 2 St	atus ?		💌 🄁 Go
Network Tasks 🛞	General Support			
Create a new	Connection Status:	Connected	Connection able unplugged, Fire	
Set up a home or small office network	Duration: Speed:	00:42:07	2574L Gigabit Netwo	
Change Windows Firewall settings		→ 2.0Gbps		
Disable this network device				
Repair this connection Image: Connection	Activity			
View status of this connection	Sent —	Received		
Change settings of this connection		<u> </u>		
and the second sec	Packets: 40	23		
Other Places 🙁				
Control Panel	Properties Disable			
My Network Places My Documents				
🚽 My Computer		Close		

Remove Teaming function. Select "TEAM: Team #0"→ "Remove Team"



-END

Avalue Technology Inc.

www.avalue.com.tw sales@avalue.com.tw Tel:+886-2-82262345 Fax:+886-2-82262777

Avalue Europe sales.europe@avalue.com.tw Tel: +45-7025-0310 Fax: +45-4975-5026

Avalue USA sales@avalue-usa.com Tel: +1-732-578-0200 Fax: +1-732-578-0250

www.avalue.co

7F, 228, Lian-Cheng Road, Chung Ho City, Taipei, Taiwan R.O.C. **BCM Advanced Research** BCMSales@bcmcom.com

Tel: +1-949-470-1888 Fax: +1-949-470-0971

Avalue China sales.china@avalue.com.cn Tel: +86-21-5426-3399 Fax: +86-21-6495-0370